





INVESTOR PRESENTATION

October 2024



Company Snapshot

Manba Finance is a NBFC providing tailored financial solutions for two wheelers, three wheelers, used Cars, small business loans and personal Loans

AUM
INR 11,068 Mn

28+Years of Experience





Present in **6** states & spread across **71** locations



CARE rating of BBB+ & ACUITE rating of A- (Stable Outlook)





Financial Snapshot

Disbursements INR **3,448** Mn[^]



Disbursement Per **Employee** INR 2.25 Mn[^]



Disbursement Per Location Per Month INR **8.09** Mn[^]



AUM Per Employee INR 7 Mn*



Net interest income **** INR **555** Mn[^]



Net Interest Margin 11.88%^



Cost of Borrowings 11.35%^



Average Yield on Average AUM 22.64%^



Return on Asset (%) 3.6%*



Gross NPA 3.07%^



Net NPA 2.40%^



Provision Coverage Ratio - 22%^



Total Borrowings to Equity 2.49 Times[^]



AUM 3 Yr CAGR of 37.5%*



NII 3 Yr CAGR of 35.2%*



PAT 3 Yr CAGR of 81.2%*



^{*} Based on FY24 financials ^ Updated for H1 - FY25





Total AUM

(55% Growth) INR 11,068 Mn (H1-FY25) INR 7,100 Mn (H1-FY24)

Disbursement

(33% Growth) INR 3,448 Mn (H1-FY25) INR 2,582 Mn (H1-FY24)

Net Interest Income

(46% Growth) INR **555** Mn (HI-FY25) INR 380 Mn (H1-FY24)

Dealer Growth

(34% Growth) 1,125 (H1-FY25) 853 (HI-FY24)



71 (H1-FY25) 59 (HI-FY24)

PAT

(1% Growth) INR 168 Mn (H1-FY25) INR 166 Mn (H1-FY24)

GNPA

(-21% Degrowth) 3.07% (H1-FY25) 3.90% (HI-FY24)

NNPA

(-24% Degrowth) 2.40% (H1-FY25)

3.16% (H1-FY24)

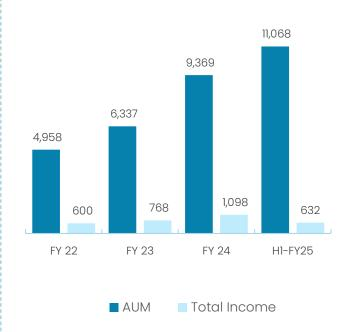




Company Overview

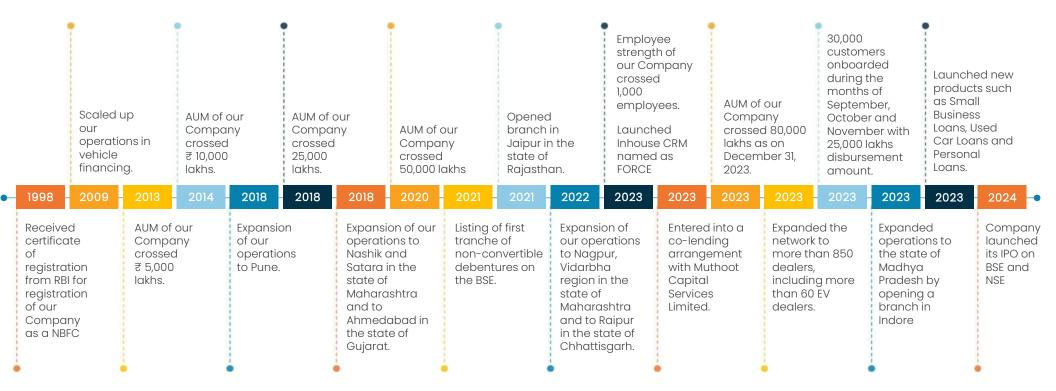
- Established in the year 1996, Manba Finance Limited (Manba) was founded by Mr. Manish Shah, a first generation entrepreneur.
- Manba is a Non-Banking Finance Company offering financial solutions for new 2 Wheelers, 3 Wheelers, Electric 2 Wheelers, Electric 3 Wheelers, Used Cars, Small Business Loans and Personal Loans.
- Strong distribution network across 6 states through a dealer network of around 1,100.
- Tied up with various PSU/Private Banks, NBFCs, for sourcing funds with a co-lending partnership with Muthoot Finance as well.
- The company commands one of the fastest turnaround times for loan sanctions in the industry, with over 60% loans sanctioned in 1-minute and 92% loans in 1 day.
- Almost 100% of loans given are under secured credit exposure.
- The internal collections team ensures 80%+ collections, ensuring one of the lowest NPAs in the industry.
- Manba provides paperless, hassle-free and quick finance solutions paralleled by their dedication to social responsibility, amplifying positive change within society
- The company merges innovation with empathy, utilizing technology to deliver rapid loan solutions.

Total Income (INR Mn) & AUM (INR Mn)





Journey So Far









Manish Kirit Kumar Shah Managing Director of Company. He holds a bachelor's degree in commerce from Mumbai University. He has over twenty-five (25) years of experience in the NBFC sector.



Nikita Manish Shah Whole Time Director and Head - Business Development of Company. She has cleared higher secondary examination in the field of commerce.



Monil Manish Shah Whole Time Director and Chief Business Officer of Company. Holds a master's degree in marketing from Queen Mary University of London



Jay Khushal Mota Whole Time Director and Chief Financial Officer of Company. Holds a bachelor's degree in commerce from Mumbai University. He has over eighteen years of experience



Anshu Shrivastava Chairman and Independent director of the company. He is a member of the Institute of Chartered Accountant of india and also holds a bachelor's degree in commerece from mumbai University. He has over twenty (20) years of experience.

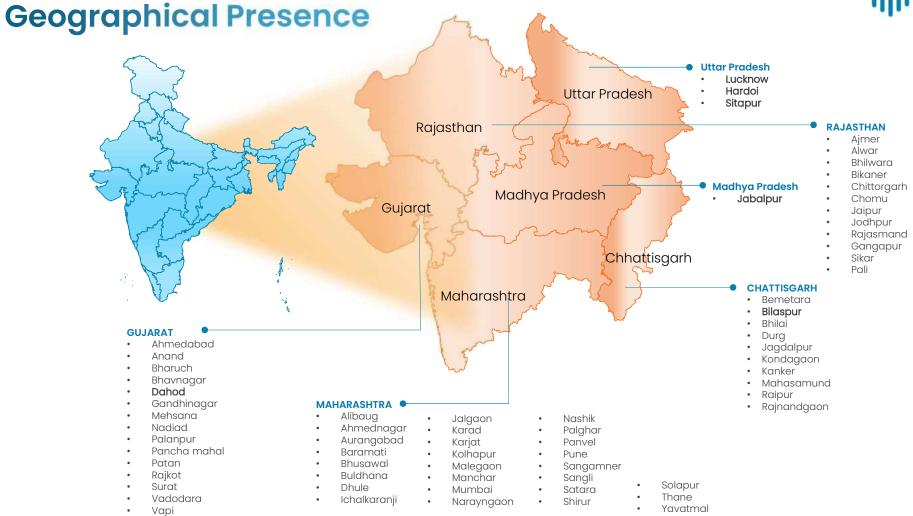


Abhinav Sharma Independent director of the company. He is a Chartered financial analyst and also holds a master's degree in business administration from ICFAL university, Dehradun. He has more than 16 vears of experience in the financial sector.



Neelam Tater Independent director of the company. She is a member of the Institute of Chartered accountant of india. She has professional experience encompassing audit and risk management & business/manage ment advisiory services to diverse mix of corporate clients including banking and financial Institutions.









Product Portfolio









Product Portfolio



NEW VEHICLE LOANS

- Target Customers Focus on customers purchasing EV two-wheelers and threewheelers.
- Loan Amt. (Avg. ticket size) `0.80 lakhs
- Loan Tenure 6 months to 48 months
- Loan Processing- Over 85% sanctioned same day; 60% within one minute
- Market Focus Emphasis on the growing EV market
- Other Key Points -
- covers 99% of its loan portfolio
- Top up loan Additional credit that can be availed by a customer over and above an existing New Vehicle loan

USED CAR LOANS

- Target Customers Existing customers aspiring to own a four-wheeler.
- Loan Amt. (Avg. ticket size) 2 lakhs to `6 lakhs
- Loan Tenure 12 months to 48 months
- Loan Processing- Swift approvals with notifications within one minute
- Market Focus Tapping into the growing used car market
- Other Key Points -
- vehicles proposed to be acquired can be up to 12 years old
- CRISIL projects the overall industry growth for the used car market to be at 14-15%

SMALL BUSINESS LOANS (MANBA VYAPAAR LOANS)

- Target Customers Small businesses like kirana stores, medical stores, carpenters, etc.
- Loan Amt. (Avg. ticket size) –
- `0.75 lakhs to 10.00 lakhs.
- Loan Tenure 12 months to 48 months
- Loan Processing Once approved, verified and loan agreement is digitally signed
- Market Focus Focused or MSME sector

PERSONAL LOANS

- Target Customers -Salaried and self-employed individuals
- Loan Amt. (Avg. ticket size) Up to 1 lakh
- Loan Amt. (Avg. ticket size) Up to 1 lakh
- Loan Tenure Short term
- Loan Processing Quick turnground time
- Market Focus Broad market targeting individuals needing immediate funds



Dealer Network

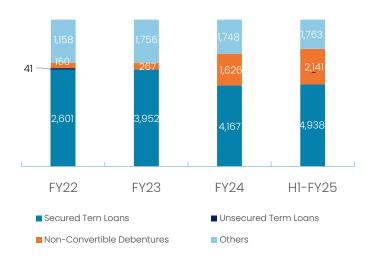
- Ensuring swift KYC handling and showcasing the company's tech-driven customer focus
- Dealers typically serve a the primary source for understanding customers' funding needs and they also guide customers on available finance company options
- Equipping representatives with mobile devices linked to corporate systems streamlines loan processing from dealer leads
- To become dealers' top choice, company provides custom schemes, incentives, trade advances, and marketing support and organize events

Name of State	FY 22	FY 23	FY 24	H1 - FY25
Gujarat	122	169	228	248
Maharashtra	390	432	473	502
Rajasthan	25	49	125	160
Chhattisgarh	-	53	109	138
Madhya Pradesh	-	-	39	56
Uttar Pradesh	-	-	-	21
Total	537	703	974	1,125



Sources Of Funds

Borrowings Distribution (INR Mn)



- Borrowed from 3 public sector banks, 10 private sector banks and 25 NBFCs
- Co-lending arrangement with Muthoot Capital Services Limited on an 80:20 fund sharing basis





Strong Enterprise Foundation

DIVERSIFIED AND COST EFFECTIVE LONG TERM BORROWINGS

- Diversified sources such as term loans & cash credit facilities
- NCDs and PTC help in achieving optimum levels of financial management
- Co-lending arrangement with Muthoot Capital Services Limited on an 80:20 fund sharing basis

MAINTENANCE OF COMPANY'S ASSET QUALITY

- 400+ personnel for collection
- 3-tier collections infrastructure comprising of tele-calling, field collection and legal recovery

TECHNOLOGY DRIVEN & SCALABLE OPERATING MODEL

- RM platform for business operations with all functions on the cloud
- Arrangement with a TU CIBIL service provider, Salesforce, Power BI
- Integrated payment systems with Razorpay, Virtual bank payment and others
- Services from Karix Mobile Private Limited for SMS solutions



Technology Driven Operating Model – Manba Finance Quadrant



End-to-end solution covering customer onboarding through to loan maturity, ensuring seamless management of the entire loan lifecycle



In-house software suite of products catering to Loan Origination System (LOS), Loan Management Systems (LMS) and Loan Accounting System (LAS)



Includes various modules like lead monitoring, straight through process ensuring a sub minute approval, disbursement, collection process, foreclosure and loan maturity system, cash collection using secure devices, SMS gateways & related systems



Integrated with payment gateways like Razorpay, virtual bank payment facility and others



Collection process is managed on a maker and checker based model and automatic posting to accounting system (LAS) with the objective of single point entry



Robust Collection And Monitoring Mechanism



Continuous monitoring where customers are reminded of their payment schedules through text messages and to maintain adequate balance on the due date



In-house legal department to initiate legal proceedings, for the purposes of recovering the amounts due from defaulting customers



Recovery action immediately after the customer defaults in their monthly payment and the severity of action increases including seizure of the vehicle after 90 DPD



Low risk accounts are treated through interactive phone calls and text messages



Low-to-medium risk loans, (1 DPD to 30 DPD) are treated through in-house call centers for collection including reminder messages, calls from Branch and visits to the customer's business or residence



For medium-to-high risk accounts, (31 DPD to 60 DPD) are allocated to in-house collection teams who pay a visit to the customer in-person.



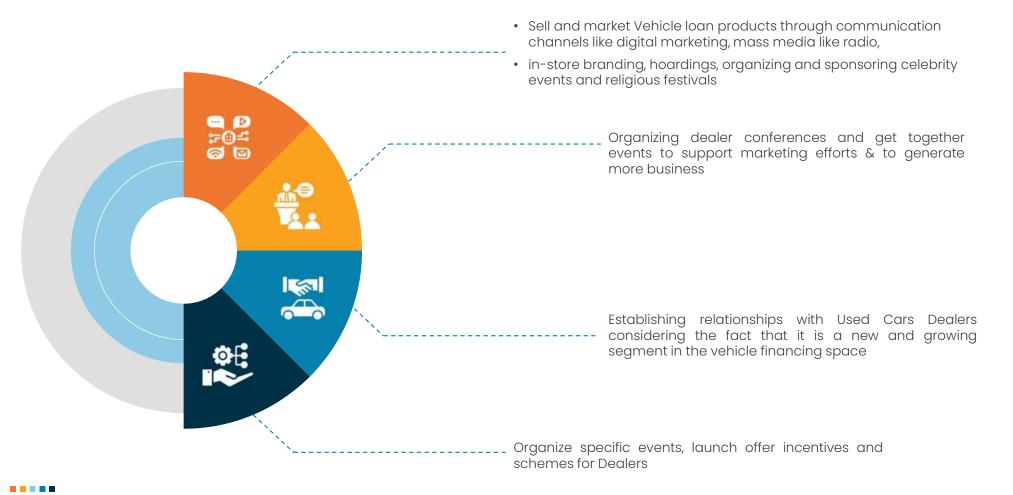
Between 61 DPD to 90+ DPD, there is follow-up activity which may include the serving of a legal notice, filing of legal proceedings



Send notices for possession of the vehicle in case of default in repayment of loan and interest which is unpaid by the borrowers



Strong Branding & Marketing Initiatives









Increasing Penetration In Existing Markets & Diversifying Into New Markets

- New loan products such as Used Car Loans, Small Business Loans and Personal Loans
- Identified Chhattisgarh and Madhya Pradesh for expansion
- Intend to further add the state of Uttar Pradesh and Bihar



Investing In TECHNOL - OGY And DIGITIZATION

- Plan to launch webbased app for business correspondents
- Integrating Salesforce marketing cloud for potential customers
- WhatsApp based messaging system



Growing 2WS/ 3WS/ EV2WS/ EV3WS Market

- Focusing on EV2Ws and EV3Ws financing due to various benefits in an era of high fuel prices
- Small businesses and private transporters are preferring EV3Ws for business purpose



Enhancing Brand Recall To Attract New Customers

- Initiatives to increase the strength and recall of 'Manba' brand to attract new customers
- Referral scheme for customers to introduce new customers





Quarterly Financial Performance

Particulars	Q2-FY25	Q2-FY24	YOY	Q1-FY25	QOQ
Interest Income	603	399	51.1%	456	32.2%
Less: Finance Cost	271	183	48.1%	235	15.3%
Net Interest Income	332	216	53.7%	221	50.2%
Fee & Other Income	43	122	-64.8%	34	26.5%
Total Income	375	338	10.9%	255	47.1%
Operating Expenses	216	169	27.8%	190	13.7%
Profit Before Tax	159	169	-5.9%	65	NA
Less: Tax	43	30	43.3%	13	NA
Profit for the Period	116	139	-16.5%	52	NA
EPS	2.32	2.76	-15.9%	1.03	NA



Half Yearly Financial Performance

Particulars	H1-FY25	H1-FY24	ΥΟΥ
Interest Income	1,060	740	43.2%
Less: Finance Cost	505	360	40.3%
Net Interest Income	555	380	46.1%
Fee & Other Income	77	143	-46.2%
Total Income	632	523	20.8%
Operating Expenses	407	312	30.4%
Profit Before Tax	225	211	6.6%
Less: Tax	57	45	26.7%
Profit for the Period	168	166	1.2%
EPS	3.35	3.30	1.5%



Historical Income Statement

Particulars	FY22	FY23	FY24	H1-FY25
Interest Income	940	1,250	1,684	1,060
Less: Finance Cost	466	566	819	505
Net Interest Income	474	684	865	555
Fee & Other Income	126	84	233	77
Total Income	600	768	1,098	632
Operating Expenses	473	540	709	407
Profit Before Tax	127	228	389	225
Less: Tax	30	62	75	57
Profit for the Period	97	166	314	168
EPS	1.95	3.21	6.21	3.35



Historical Balance Sheet

Particulars	FY22	FY23	FY24	H1-FY25
<u>Financial Assets</u>				
Cash and Cash Equivalents	320	624	373	2,063
Bank Balance other than cash and cash equivalents	181	462	876	755
Loans	4,827	6,233	7,831	9,054
Investments	1	184	267	318
Other Financial Assets	107	93	122	188
Total Financial Assets	5,436	7,596	9,469	12,378
Non Financial Assets	179	276	269	252
Total Assets	5,615	7,872	9,738	12,630
<u>Financial Liabilities</u>				
Trade Payables	120	75	72	16
Debt Securities	150	266	1,626	2,131
Borrowings (other than Debt Securities)	3,794	5,694	5,897	6,681
Lease Liabilities	10	117	105	96
Other Financial Liabilities	6	8	10	116
Total Financial Liabilities	4,080	6,160	7,710	9,040
Non Financial Liabilities	17	28	22	53
Total Liabilities	4,097	6,188	7,732	9,093
<u>Equity</u>				
Equity Share Capital	126	126	377	502
Other Equity	1,392	1,558	1,629	3,035
Total Equity	1,518	1,684	2,006	3,537
Total Liabilities and Equity Capital	5,615	7,872	9,738	12,630

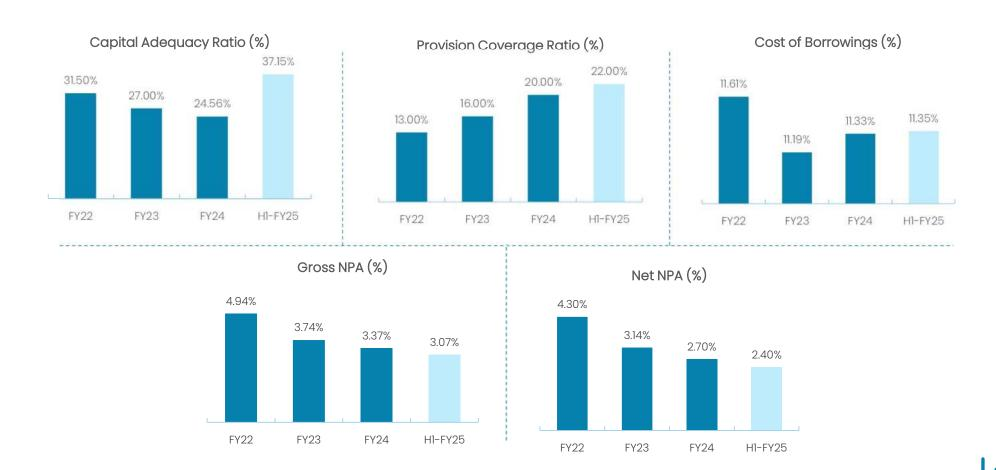


Financial Performance





Key Performance Indicators





Disclaimer

Manba Finance Ltd

No representation or warranty, express or implied, is made as to, and no reliance should be placed on, the fairness, accuracy, completeness or correctness of the information or opinions contained in this presentation. Such information and opinions are in all events not current after the date of this presentation. Certain statements made in this presentation may not be based on historical information or facts and may be "forward looking statements" based on the currently held beliefs and assumptions of the management of Manba Finance Ltd, which are expressed in good faith and in their opinion reasonable, including those relating to the Company's general business plans and strategy, its future financial condition and growth prospects and future developments in its industry and its competitive and regulatory environment.

Forward-looking statements involve known and unknown risks, uncertainties and other factors, which may cause the actual results, financial condition, performance or achievements of the Company or industry results to differ materially from the results, financial condition, performance or achievements expressed or implied by such forward-looking statements, including future changes or developments in the Company's business, its competitive environment and political, economic, legal and social conditions. Further, past performance is not necessarily indicative of future results. Given these risks, uncertainties and other factors, viewers of this presentation are cautioned not to place undue reliance on these forward-looking statements. The Company disclaims any obligation to update these forward-looking statements to reflect future events or developments.

This presentation is for general information purposes only, without regard to any specific objectives, financial situations or informational needs of any particular person. This presentation does not constitute an offer or invitation to purchase or subscribe for any securities in any jurisdiction, including the United States. No part of it should form the basis of or be relied upon in connection with any investment decision or any contract or commitment to purchase or subscribe for any securities. None of our securities may be offered or sold in the United States, without registration under the U.S. Securities Act of 1933, as amended, or pursuant to an exemption from registration there from.

This presentation is confidential and may not be copied or disseminated, in whole or in part, and in any manner.

Valorem Advisors Disclaimer:

Valorem Advisors is an Independent Investor Relations Management Service company. This Presentation has been prepared by Valorem Advisors based on information and data which the Company considers reliable, but Valorem Advisors and the Company makes no representation or warranty, express or implied, whatsoever, and no reliance shall be placed on, the truth, accuracy, completeness, fairness and reasonableness of the contents of this Presentation. This Presentation may not be all inclusive and may not contain all of the information that you may consider material. Any liability in respect of the contents of, or any omission from, this Presentation is expressly excluded. Valorem Advisors also hereby certifies that the directors or employees of Valorem Advisors do not own any stock in personal or company capacity of the Company under review.

For further information please contact our Investor Relations Representatives:



Valorem Advisors Mr. Anuj Sonpal, CEO

Tel: +91-22-49039500

Email: manba@valoremadvisors.com

Thank You

